pennsylvania
DEPARTMENT OF HEALTH

Pennsylvania Animal Rabies Report
May 2013

Bureau of Epidemiology
Infectious Disease Epidemiology

May 2013 Animal Rabies Cases

There were 29 animal rabies cases reported in Pennsylvania in May 2013.

DATE	COUNTY	ANIMAL	DATE	COUNTY	ANIMAL
05/01/13	BRADFORD	RACCOON	05/22/13	PERRY	RED FOX
05/01/13	YORK	RACCOON	05/22/13	MERCER	BAT
05/02/13	MERCER	RACCOON	05/22/13	BLAIR	RACCOON
05/06/13	BRADFORD	CAT	05/23/13	ALLEGHENY	BAT
05/06/13	WAYNE	RED FOX	05/23/13	ADAMS	BAT
05/07/13	BUTLER	RED FOX	05/24/13	FOREST	GRAY FOX
05/08/13	MONTOUR	RACCOON	05/27/13	LEHIGH	GRAY FOX
05/09/13	CHESTER	RACCOON	05/28/13	LEBANON	GRAY FOX
05/14/13	LYCOMING	RACCOON	05/29/13	ALLEGHENY	BAT
05/14/13	LUZERNE	BAT	05/29/13	FRANKLIN	RACCOON
05/15/13	LANCASTER	RACCOON	05/29/13	NORTHAMPTON	BAT
05/16/13	NORTHAMPTON	SKUNK	05/29/13	NORTHAMPTON	CAT
05/21/13	NORTHUMBERLAND	RACCOON	05/30/13	CUMBERLAND	RACCOON
05/21/13	CLARION	BAT	05/31/13	BERKS	FOX
05/22/13	CUMBERLAND	RACCOON			

District Distribution

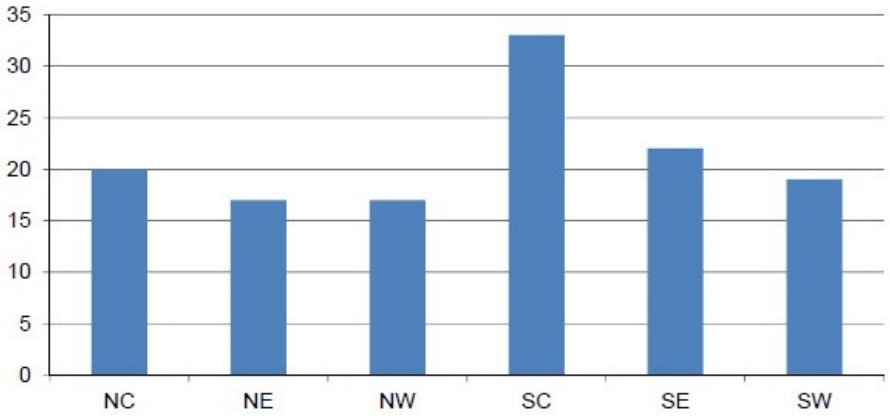

Animal Rabies Cases by District - 2013

NC – 20 (15.6%)

NE – 17 (13.3%)

NW – 17 (13.3%)

SC – 33 (25.8%)

SE – 22 (17.2%)

SW – 19 (14.8%)

Animal Distribution Cumulative May 2013

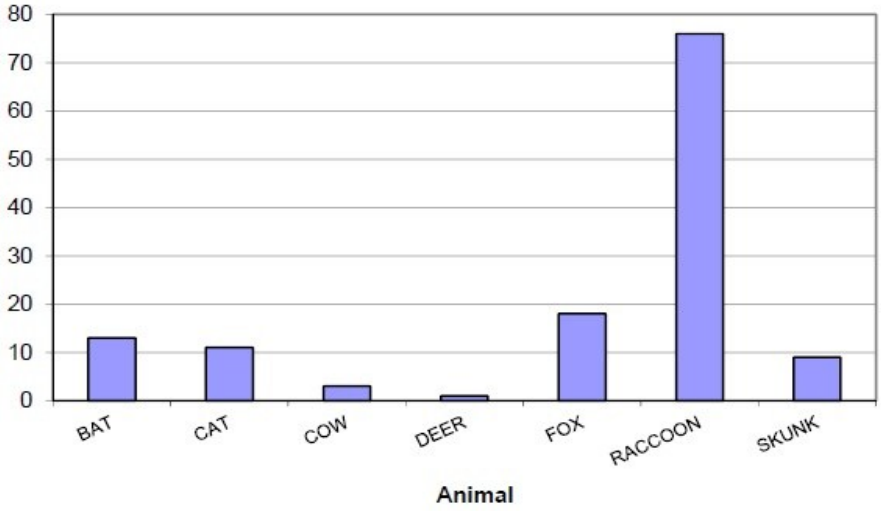

Animal Rabies Cases by Animal - 2013

Bat—13
Cat—11
Cow—3
Deer—1
Fox—18
Raccoon—76
Skunk—9

Monthly Distribution 2011-2013

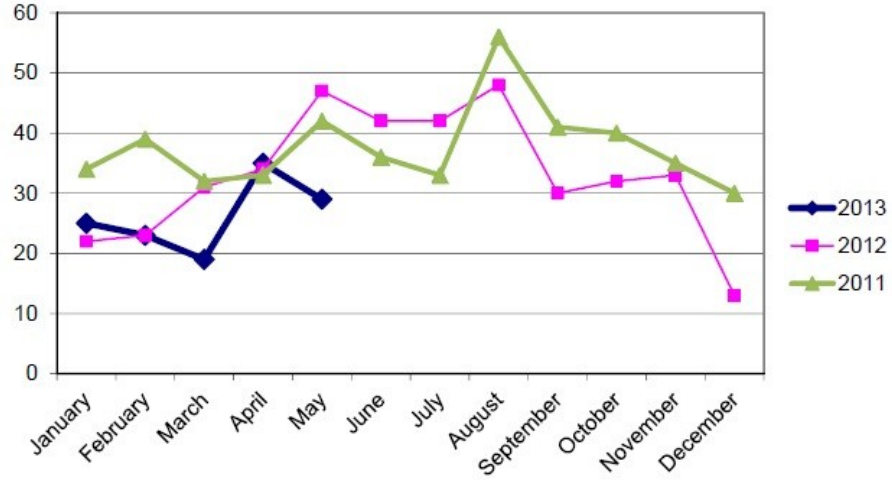

Animal Rabies Cases by Month - 2013

January—25
February—23
March—19
April—35
May—29

Three Year Trend 2011-2013

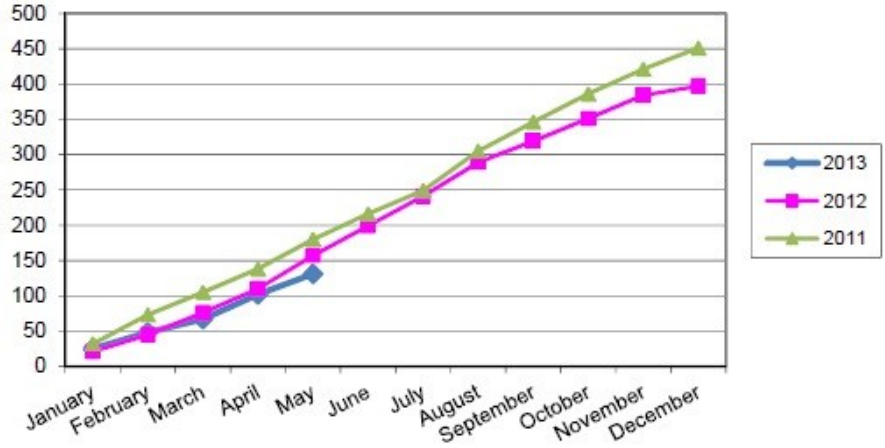

Animal Rabies Cases Cumulative Totals – 2011-2013

2013 - 131

2012 - 157

2011 - 180
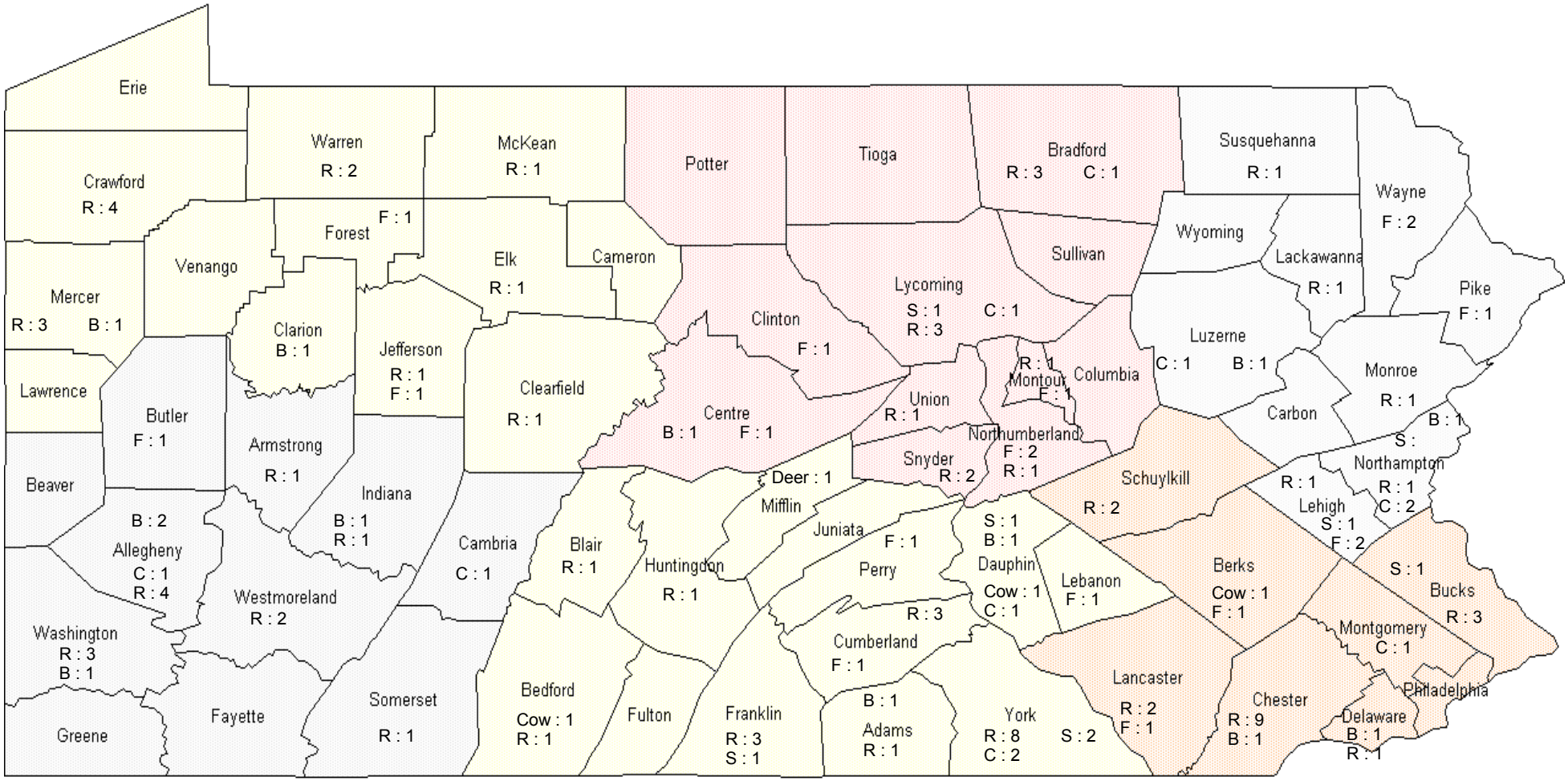
Animal Rabies Cases by County May 2013